







Our respect for the water runs as deep as the oceans and lakes themselves. Because when we live for the water, it becomes our responsibility to protect it. That's why we believe the right thing to do should guide everything we do. Yamaha Rightwaters™ is a leading national marine sustainability program. With a focus on sustainable manufacturing practices, responsible product use and marine stewardship, we are able to preserve and maintain a healthy ecosystem – one that generations from now will be able to enjoy as much as we do. Because when we feel a connection to the water, it becomes more than just our responsibility to protect it, it becomes our privilege. Find out how you can do your part by visiting yamahawaverunners.com/yamaha-rightwaters.







FOLLOW THE WATER

Riding a Yamaha WaveRunner empowers you with the freedom to go anywhere the water calls you. It could be pulling up to a quiet sandbar on your way to explore the mangrove tunnels around Big Pine Key. The endless waterways around miles of pristine, uncrowded beaches that make the Forgotten Coast a place where you can strengthen your connection to the water effortlessly. Or cast your line, surrounded by the Smoky Mountains where the waters are calm and the trout are plentiful. Whichever body of water you want to explore, the trusted Yamaha Marine Engine at the heart of every Yamaha WaveRunner that brings you closer to the water.

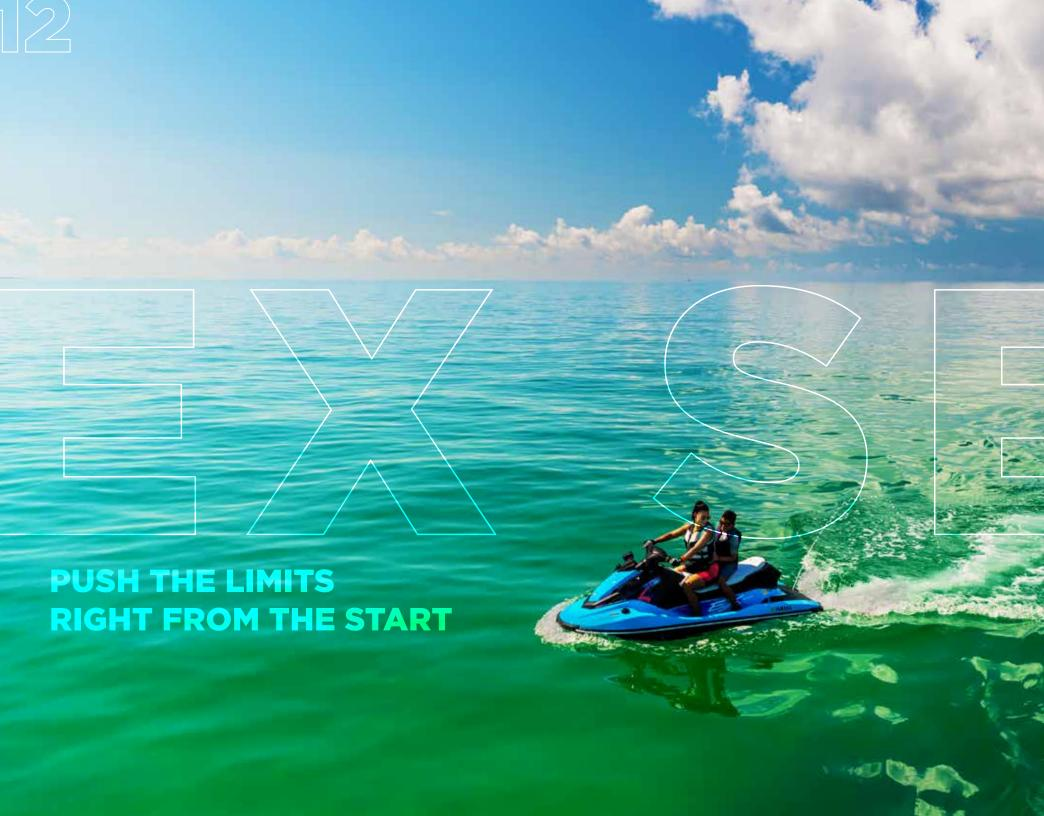
















3-Cylinder, 4-Stroke TR-1® Yamaha Marine Engine

/ SEATING /

/ STORAGE /

1-3 Persons

7.7 Gal

/ FUEL CAPACITY /

/ COLOR /

13.2 Gal

White / Azure Blue

/ FEATURES /

Fuel Gauge Glove Box Two-Tone Deck Mats
Tow Hook



3-Cylinder, 4-Stroke TR-1® Yamaha Marine Engine

/ SEATING /

1-3 Persons

/ STORAGE /

7.7 Gal

/ FUEL CAPACITY /

13.2 Gal

/ COLOR OPTIONS /

01. Lime Yellow / White 02. Cyan

/ FEATURES /

Fuel Gauge

Dual Mirrors

Glove Box

Mechanical Reverse

Two-Tone Deck Mats

Tow Hook

Reboarding Step



/ EX SPORT /









3-Cylinder, 4-Stroke TR-1® Yamaha Marine Engine

/ SEATING /

1-3 Persons

/ STORAGE /

7.7 Gal

/ FUEL CAPACITY /

13.2 Gal

/ COLOR OPTIONS /

01. White / Torch Red 02. Cyan / Lime Yellow

/ FEATURES /

RiDE®

Fuel Gauge

Dual Mirrors

Glove Box

Two-Tone Deck Mats

Tow Hook

Reboarding Step





3-Cylinder, 4-Stroke TR-1® Yamaha Marine Engine

/ SEATING /

1-3 Persons

/ FUEL CAPACITY /

13.2 Gal

/ STORAGE /

7.7 Gal

/ COLOR /

Azure Blue / Cyan

/ FEATURES /

RiDE®

Fuel Gauge

Dual Mirrors

Glove Box

Custom Cut Deck Mats

Upgraded Tow Hook

Pull-Up Cleats (2)

Wide Sponsons

Reboarding Step

Automatic Bilge

Maintenance-Free Battery

/ ACCESSORY PACKAGE /

Removable Bluetooth® Footwell Speakers (2)

Single-Rider Tube

Tube Inflator

Tow Rope

Stern Storage Bag

12V Outlet

Custom Cover with Glove Box Access

Fenders (2)











3-Cylinder, 4-Stroke TR-1® Yamaha Marine Engine

/ SEATING /

/ STORAGE /

1-3 Persons

30.1 Gal

/ FUEL CAPACITY /

/ COLOR /

18.5 Gal

White / Azure Blue

/ FEATURES /

Fuel Gauge

Multi-Mount System Capable

Dual Mirrors

Watertight Glove Box

Water-Resistant Under-Seat Storage

Two-Tone Deck Mats Footwell Drains Tow Hook









3-Cylinder, 4-Stroke TR-1® High Output Yamaha Marine Engine

/ SEATING /

/ STORAGE /

1-3 Persons

30.1 Gal

/ FUEL CAPACITY /

/ COLOR /

18.5 Gal

White / Azure Blue

/ FEATURES /

RiDE

Fuel Gauge

Multi-Mount System Capable

Dual Mirrors

Watertight Glove Box

Water-Resistant

Under-Seat Storage Two-Tone Deck Mats Footwell Drains Tow Hook Reboarding Step







3-Cylinder, 4-Stroke TR-1 High Output Yamaha Marine Engine

/ SEATING /

1-3 Persons

/ STORAGE /

30.1 Gal

/ FUEL CAPACITY /

18.5 Gal

/ COLOR OPTIONS /

01. White / Titan Gray 02. Torch Red / Carbon

/ FEATURES /

RiDE®

Optional Integrated Speakers with Bluetooth® and Audio Control

4.3" Connext Screen with Security and Drive Control

Touchpad Control

Cruise Assist/No Wake Mode™

Multi-Mount System Capable

Dual Mirrors

Watertight Glove Box with USB and 12V Outlet

Water-Resistant Under-Seat Storage

Two-Tone Deck Mats

Footwell Drains

Upgraded Tow Hook

Reboarding Step



3-Cylinder, 4-Stroke TR-1 High Output Yamaha Marine Engine

/ SEATING /

1-3 Persons

/ STORAGE /

30.1 Gal

/ FUEL CAPACITY /

18.5 Gal

/ COLOR OPTIONS /

01. Carbon / Titan Gray 02. Cyan / Lime Yellow

/ FEATURES /

RiDE®

Optional Integrated Speakers with Bluetooth® and Audio Control

4.3" Connext® Screen with Security and Drive Control

Touchpad Control

Cruise Assist/No Wake Mode™

Multi-Mount System Capable

Dual Mirrors

Watertight Glove Box with USB and 12V Outlet

Cruiser Seat

Water-Resistant Under-Seat Storage

Two-Tone Deck Mats


Pull-Up Cleats (2)

Footwell Drains

Upgraded Tow Hook

Upgraded Reboarding Step












CRUISER HO







4-Cylinder, 4-Stroke 1.8 Liter High Output Yamaha Marine Engine

/ SEATING /

1-3 Persons

/ STORAGE /

30.1 Gal

/ FUEL CAPACITY /

18.5 Gal

/ COLOR OPTIONS /

O1. Lime Yellow O2. White

/ FEATURES /

RiDE®

Optional Integrated Speakers with Bluetooth® and Audio Control

4.3" Connext® Screen with Security and Drive Control

Touchpad Control

Cruise Assist/No Wake Mode™

Multi-Mount System Capable

Dual Mirrors

Watertight Glove Box with USB and 12V Outlet

Cruiser Seat

Water-Resistant

Under-Seat Storage

Two-Tone Deck Mats

Pull-Up Cleats (2)

Footwell Drains

Upgraded Tow Hook

Upgraded Reboarding Step





3-Cylinder, 4-Stroke TR-1® High Output Yamaha Marine Engine

/ SEATING /

/ STORAGE /

1-3 Persons

30.1 Gal

/FUEL CAPACITY / / COLOR /

18.5 Gal

Azure Blue / White

/ FEATURES /

RiDE®

4.3" Connext® Screen
with Security and Drive Control
Touchpad Control
Cruise Assist/No Wake Mode™

Cruise Assist/No Wake Mode™ Multi-Mount System Capable

/ ACCESSORY PACKAGE /

Integrated Speakers with Bluetooth® and Audio Control (2) Single-Rider Tube Dual Mirrors
Watertight Glove Box
with USB and 12V Outlet
Cruiser Seat
Water-Resistant
Under-Seat Storage

Tube Inflator Tow Rope Stern Storage Bag Two-Tone Deck Mats
Pull-Up Cleats (4)
Custom-Cut Deck Mats
Footwell Drains
Upgraded Tow Hook
Upgraded Reboarding Step

Fenders (2)
Custom Cover
with Glove Box Access



4-Cylinder, 4-Stroke, 1.8 Liter High Output Yamaha Marine Engine

/ SEATING /

/ STORAGE /

1-3 Persons

30.1 Gal

/FUEL CAPACITY / / COLOR /

18.5 Gal

Azure Blue / White

RiDE®

4.3" Connext® Screen with Security and Drive Control Touchpad Control Cruise Assist/No Wake Mode™ Multi-Mount System Capable

/ ACCESSORY PACKAGE /

Integrated Speakers with Bluetooth® and Audio Control (2) Single-Rider Tube

Dual Mirrors Watertight Glove Box with USB and 12V Outlet Cruiser Seat Water-Resistant Under-Seat Storage Two-Tone Deck Mats

Tube Inflator Tow Rope Stern Storage Bag Pull-Up Cleats (4) Custom-Cut Deck Mats Footwell Drains Upgraded Tow Hook Upgraded Reboarding Step

Fenders (2) **Custom Cover** with Glove Box Access













4-Cylinder, 4-Stroke, 1.8 Liter High Output Yamaha Marine Engine

/ SEATING /

/ STORAGE /

1-3 Persons

44.5 Gal

/ FUEL CAPACITY /

/ COLOR /

18.5 Gal

Azure Blue / White

/ FEATURES /

RiDE®

5" Connext Touchscreen with Security and Enhanced Drive Control

GPS Maps and Geofencing Capabilities

Optional Integrated Speakers

with Phone Call and Audio **Control Capabilities**

Touchpad Control

Dual Mirrors

Dual Rope Hooks

Beverage Holders

Multi-Mount System Capable

Cruise Assist/No Wake Mode™

Electric Trim

Watertight Glove Box with USB & 12V Outlet Under-Seat Watertight Storage


Fast Access Stern Storage

Custom Cut Deck Mats

Footwell Drains

Upgraded Tow Hook







4-Cylinder, 4-Stroke, 1.8 Liter High Output Yamaha Marine Engine

/ SEATING /

1-3 Persons

/ STORAGE /

44.5 Gal

/ FUEL CAPACITY /

18.5 Gal

/ COLOR OPTIONS /

01. Carbon / Titan Gray 02. Cyan

/ FEATURES /

RiDE®

5" Connext Touchscreen with Security and Enhanced Drive Control

GPS Maps and Geofencing Capabilities

Integrated Speakers with Phone Call and Audio Control Capabilities

Touchpad Control

Dual Mirrors

Dual Rope Hooks

Beverage Holders

Multi-Mount System Capable

Cruise Assist/No Wake Mode™

Electric Trim

Watertight Glove Box with USB & 12V Outlet

Cruiser Seat

Under-Seat Watertight Storage

Custom Cut Deck Mats

Footwell Drains

Upgraded Tow Hook





Supercharged 4-Cylinder, 4-Stroke, Super Vortex High Output Yamaha Marine Engine

/ SEATING /

/ STORAGE /

1-3 Persons

44.5 Gal

/ FUEL CAPACITY /

/ COLOR /

18.5 Gal

Black

/ FEATURES /

RiDE®

7" Connext Touchscreen with Security and Enhanced Drive Control

GPS Maps and Geofencing Capabilities

Integrated Speakers with Phone Call and Audio Control Capabilities **Touchpad Control**

Dual Mirrors

Dual Rope Hooks

Beverage Holders

Multi-Mount System Capable

Cruise Assist/No Wake Mode™

Electric Trim

Under-Seat Watertight Storage

Fast Access Stern Storage

Custom Cut Deck Mats

Footwell Drains

Upgraded Tow Hook









Supercharged 4-Cylinder, 4-Stroke, Super Vortex High Output Yamaha Marine Engine

/ SEATING /

1-3 Persons

/ STORAGE /

44.5 Gal

/ FUEL CAPACITY /

18.5 Gal

/ COLOR OPTIONS /

01. Torch Red

02. Black / Titan Gray

/ FEATURES /

RiDE®

7" Connext Touchscreen with Security and Enhanced Drive Control

GPS Maps and Geofencing Capabilities Integrated Speakers with Phone Call and Audio Control Capabilities

Touchpad Control

Dual Mirrors

Dual Rope Hooks

Beverage Holders

Multi-Mount System Capable

Cruise Assist/No Wake Mode™

Electric Trim

Watertight Glove Box with USB & 12V Outlet

Under-Seat Watertight Storage

Fast Access Stern Storage

_ _ _ _ . . .

Custom Cut Deck Mats

Footwell Drains

Upgraded Tow Hook





Supercharged 4-Cylinder, 4-Stroke, Super Vortex High Output Yamaha Marine Engine

/ SEATING /

/ STORAGE /

1-3 Persons

30.1 Gal

/ FUEL CAPACITY / / COLOR /

18.5 Gal

Azure Blue / White

/ FEATURES /

RiDE®

7" Connext® Screen with Security and Drive Control

Touchpad Control

Cruise Assist/No Wake Mode™

Multi-Mount System Capable

Dual Mirrors

Watertight Glove Box with USB and 12V Outlet

Cruiser Seat Water-Resistant Under-Seat Storage

Two-Tone Deck Mats

Pull-Up Cleats (2)

Custom-Cut Deck Mats

Footwell Drains

Upgraded Tow Hook

Upgraded Reboarding Step

/ ACCESSORY PACKAGE /

Integrated Speakers with Phone Call & Audio Control Capabilities

Garmin® Striker™ GPS Fish Finder with Transducer & Mount

Multi-Mount Adapter

Single-Rider Tube

Tube Inflator

Tow Rope

Soft Sided Cooler

Custom Cover with Glove Box Access

Fenders (2)







/ GP1800R HO /



1800R HO







4-Cylinder, 4-Stroke, 1.8 Liter High Output Yamaha Marine Engine

/ SEATING /

1-3 Persons

/ STORAGE /

28.4 Gal

/ FUEL CAPACITY /

18.5 Gal

/ COLOR OPTIONS /

01. Azure Blue / Cyan 02. Black / Carbon

/ FEATURES /

RiDE®

Optional Integrated Speakers with Bluetooth® and Audio Control

4.3" Connext® Screen with Security and Drive Control

Touchpad Control

Cruise Assist/No Wake Mode™

Performance Auto Trim

Multi-Mount System Capable

Tilt Steering

Dual Mirrors

Glove Box

Racing Inspired Seat

Water-Resistant Under-Seat Storage

Custom-Cut Deck Mats

Footwell Drains

Upgraded Tow Hook

Reboarding Step

54

/ ENGINE /

Supercharged 4-Cylinder, 4-Stroke, Super Vortex High Output Yamaha Marine Engine

/ SEATING /

1-3 Persons

/ STORAGE /

28.4 Gal

/ FUEL CAPACITY /

18.5 Gal

/ COLOR OPTIONS /

01. Azure Blue

02. Black / Acid Green

/ FEATURES /

RiDE®

Optional Integrated Speakers with Bluetooth® and Audio Control

4.3" Connext® Screen with Security and Drive Control

Touchpad Control

Cruise Assist/No Wake $\mathsf{Mode}^{\scriptscriptstyle\mathsf{TM}}$

Performance Auto Trim

Multi-Mount System Capable

Tilt Steering

Dual Mirrors

Glove Box

Racing Inspired Seat


Water-Resistant Under-Seat Storage

Custom-Cut Deck Mats

Footwell Drains

Upgraded Tow Hook

Reboarding Step

















3-Cylinder, 4-Stroke TR-1 High Output Yamaha Marine Engine

/ SEATING /

/ STORAGE /

1-3 Persons

13.2 Gal

/ FUEL CAPACITY /

/ COLOR /

7.7 Gal

Black / Acid Green

/ FEATURES /

RiDE®

Fuel Gauge

Dual Mirrors

Glove Box

Custom-Tuned Electric Trim

Foot Chocks

Custom-Cut Deck Mats

Tow Hook

Reboarding Step













3-Cylinder, 4-Stroke TR-1 Yamaha Marine Engine

/ SEATING /

1 Person

/ FUEL CAPACITY / / COLOR /

5 Gal

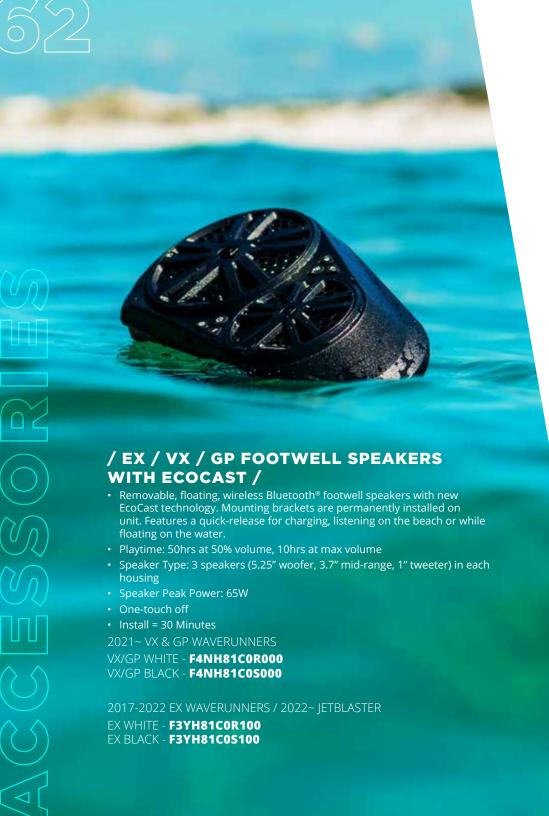
White

/ FEATURES /

Fuel Gauge

L-Mode

3-Position Adjustable Handlepole



/ EX / JETBLASTER FOOTWELL SPEAKERS /

Fits '17~ EX & '22~ JetBlaster

Removable, floating wireless Bluetooth® footwell speakers features a quick-release mechanism for charging and listening on the beach. Mounting brackets are permanently mounted on unit.

FEATURES:

- Playtime: 50hrs at 50% volume, 10hrs at max volume
- Speaker Type: 3 speakers (5.25" woofer, 3.7" mid-range, 1" tweeter)
- Peak Speaker Power: 65W (each speaker)
- Auto Eco-Connect: YES
- · One-Touch Off: YES

WHITE - F3YH81COR000 | BLACK - F3YH81COS000





/ FX SUBWOOFER /

Take your audio experience to the next level with this FX Subwoofer. Easy installation under the rear seat. This Subwoofer delivers a nice punch to enhance the audio experience. Powered by the WaveRunner battery, but quickly connects via Bluetooth® to the EcoXGear® Speakers. *2019 or 2020 Yamaha Exclusive EcoXGear® Bluetooth® FX Speakers required.

F3XH81D0T000

/ FX AUDIO PACKAGE /

Fits all 2019~ FX WaveRunners.

Kit includes: Yamaha exclusive EcoXGear® Bluetooth® speakers, Custom FX Cup Holder Mounts and supporting hardware.

NOTE: 2022 FX WaveRunners requires adapter bracket kit **F5GH81M0V000** (sold separately, includes two cup holders).

F3XH81C0T000

BRACKET - F5GH81M0V000





/ EX / VX / GP / SUPERJET AUDIO PACKAGE /

Fits all EX/EXR, all '15~ VX/VXR, all '17~ GP WaveRunners, '21~ SuperJet

Kit Includes: Yamaha exclusive EcoXGear® Bluetooth® Speakers, ¼-20 RAM Mounts and supporting hardware.

NOTE: SuperJet Audio Kit Bracket (F4RH81M0V000) required for use on 2021 SuperJet.

F3YH81C0T000

/ FX LARGE SCREEN GARMIN' KIT (2023) /

Kit Includes: Garmin® ECHOMAP™ UHD 63cv 6" Fishfinder/GPS w/ GT8HW-IH Scanning Transducer, Yamaha cowl mounting bracket, Wiring Harness and all supporting hardware.

'19-'21 - **F3XH21G0S000**

'22~ - **F5GH21G0T000**





/ FEATURES & SPECS / EX SERIES

	EX	EX SPORT	EX DELUXE	EX LIMITED
HULL + DECK				
Available Colors	White / Azure Blue	01. Lime Yellow / White 02. Cyan	01. Cyan / Lime Yellow 02. White / Torch Red	Azure Blue / Cyan
Rider Capacity	1-3 Persons	1-3 Persons	1-3 Persons	1-3 Persons
Length(in)	123.2"	123.6"	123.6"	123.6"
Width(in)	44.5″	44.5"	44.5"	44.5"
Height(in)	45.3"	45.3"	45.3"	45.3"
Dry Weight(lbs)	578 LBS	584 LBS	600 LBS	602 LBS ¹
Fuel Capacity(gal)	13.2 GAL	13.2 GAL	13.2 GAL	13.2 GAL
Storage Capacity(gal)	7.7 GAL	7.7 GAL	7.7 GAL	7.7 GAL
ENGINE				
Displacement	1049CC	1049CC	1049CC	1049CC
Engine Type	3-Cylinder, 4-Stroke TR-1 Yamaha Marine Engine			
ENGINE				
Pump Type	144mm High-Pressure	144mm High-Pressure	144mm High-Pressure	144mm High-Pressure
uel Type Recommended	Regular Unleaded	Regular Unleaded	Regular Unleaded	Regular Unleaded



/ FEATURES & SPECS / EX SERIES

	EX	EX SPORT	EX DELUXE	EX LIMITED
TECHNICAL				
RiDE® by Yamaha	-	-	•	•
Reverse	-	Mechanical	in RiDE®	in RiDE®
Fuel Gauge	•	•	•	•
Automatic Bilge	•	•	•	•
FEATURES				
Dual Mirrors	-	•	•	•
Glove Box	•	•	•	•
Seat	•	•	•	•
Pull-Up Cleats	-	-	-	(2)
Reboarding Step	-	•	•	•
Two-Tone Deck Mats	•	•	•	Custom Cut
Tow Hook	•	•	•	Upgraded
Maintanence-Free Battery	•	•	•	•
Limited Accessory Package	-	-	-	EX Limited Accessory Package ²

¹Dry weight and storage do not include Limited accessory package.

²EX Limited Accessory package includes: ECOXGEAR Waterproof Wireless footwell Bluetooth EX Speakers (2), Single-Rider Tube, Tube Inflator, Tow Rope, Tow Rope, Tow Rope Bag, 12V Outlet, Custom Cover with Glove Box Access, Gunwale Fenders (2)



/ FEATURES & SPECS / VX SERIES

	vx-c	vx	VX DELUXE	VX CRUISER	VX CRUISER HO	VX LIMITED	VX LIMITED HO
HULL + DECK							
Available Colors	White / Azure Blue	White / Azure Blue	01. Torch Red / Carbon 02. White / Titan Gray"	01. Cyan / Lime Yellow 02. Carbon / Titan Gray	01. White 02. Lime Yellow	Azure Blue / White	Azure Blue / White
Rider Capacity	1-3 Persons	1-3 Persons	1-3 Persons	1-3 Persons	1-3 Persons	1-3 Persons	1-3 Persons
Length(in)	131.1"	132.7"	132.7"	132.7"	132.7"	132.7"	132.7"
Width(in)	48.8"	48.8"	48.8"	48.8"	48.8"	48.8"	48.8"
Height(in)	47.2	47.2	47.2	47.2	47.2	47.2	47.2
Dry Weight(lbs)	701 LBS	719 LBS	683 LBS	688 LBS	785 LBS	705 LBS ¹	802 LBS ¹
Fuel Capacity(gal)	18.5 GAL	18.5 GAL	18.5 GAL	18.5 GAL	18.5 GAL	18.5 GAL	18.5 GAL
Storage Capacity(gal)	30.1 GAL	30.1 GAL	30.1 GAL	30.1 GAL	30.1 GAL	30.1 GAL	30.1 GAL
ENGINE							
Displacement	1049CC	1049CC	1049CC	1049CC	1812CC	1049CC	1812CC
Engine Type	3-Cylinder, 4-Stroke TR-1 Yamaha Marine Engine	3-Cylinder, 4-Stroke TR-1 High Output Yamaha Marine Engine	3-Cylinder, 4-Stroke TR-1 High Output Yamaha Marine Engine	3-Cylinder, 4-Stroke TR-1 High Output Yamaha Marine Engine	4-Cylinder, 4-Stroke, 1.8 Liter High Output Yamaha Marine Engine	3-Cylinder, 4-Stroke TR-1 High Output Yamaha Marine Engine	4-Cylinder, 4-Stroke, 1.8 Liter High Output Yamaha Marine Engine
Pump Type	155mm High-Pressure	155mm High-Pressure	155mm High-Pressure	155mm High-Pressure	155mm High-Pressure	155mm High-Pressure	155mm High-Pressure
Fuel Type Recommended	Regular Unleaded	Regular Unleaded	Regular Unleaded	Regular Unleaded	Regular Unleaded	Regular Unleaded	Regular Unleaded
TECHNICAL							
RiDE® by Yamaha	-	•	•	•	•	•	•
Reverse	-	in RiDE®	in RiDE® with T.D.E.	in RiDE® with T.D.E.	in RiDE® with T.D.E.	in RiDE® with T.D.E.	in RiDE® with T.D.E.
Reverse Assist Mode	-	-	•	•	•	•	•
Factory Installed Integrated Audio System	-	-	Optional	Optional	Optional	•	•
Connext	-	-	4.3" Screen with Security and Drive Control	4.3" Screen with Security and Drive Control	4.3" Screen with Security and Drive Control	4.3" Screen with Security and Drive Control	4.3" Screen with Security and Drive Control
Bluetooth Capable	-	-	Included with Integrated Audio Option	Included with Integrated Audio Option	Included with Integrated Audio Option	Included with Integrated Audio	Included with Integrated Audio
Audio Control	-	-	Included with Integrated Audio Option	Included with Integrated Audio Option	Included with Integrated Audio Option	Included with Integrated Audio	Included with Integrated Audio
						togratou / tadio	



/ FEATURES & SPECS / VX SERIES

	vx-c	VX	VX DELUXE	VX CRUISER	VX CRUISER HO	VX LIMITED	VX LIMITED HO
TECHNICAL							
Drive Control/Low RPM Mode	-	-	•	•	•	•	•
Fuel Gauge	•	•	•	•	•	•	•
Cruise Assist/No Wake Mode™	-	-	•	•	•	•	•
Touchpad Control	-	-	•	•	•	•	•
Automatic Bilge	•	•	•	•	•	•	•
FEATURES							
Molded Cooler Storage in Bow	•	•	•	•	•	•	•
Multi-Mount System	(2)	(2)	(2)	(2)	(2)	(2)	(2)
Dual Mirrors	•	•	•	•	•	•	•
Glove Box	Watertight	Watertight	Watertight with USB & 12V Outlet with Accent Lighting	Watertight with USB & 12V Outlet with Accent Lighting	Watertight with USB & 12V Outlet with Accent Lighting	Watertight with USB & 12V Outlet with Accent Lighting	Watertight with USB & 12V Outlet with Accent Lighting
Seat	2-Piece	2-Piece	2-Piece	Cruiser 2-Piece	Cruiser 2-Piece	Cruiser 2-Piece	Cruiser 2-Piece
Water-Resistant Under-Seat Storage	•	•	•	•	•	•	•
Pull-Up Cleats	-	-	-	(2)	(2)	(4)	(4)
Reboarding Step	-	•	•	Upgraded	Upgraded	Upgraded	Upgraded
Footwell Drains	•	•	•	•	•	•	•
Two-Tone Deck Mats	•	•	•	•	•	Custom Cut	Custom Cut
Tow Hook	•	•	Upgraded	Upgraded	Upgraded	Upgraded	Upgraded
Maintanence-Free Battery	•	•	•	•	•	•	•
Limited Accessory Package	-	-	-	-	-	VX Limited Accessory Package ³	VX Limited Accessory Package ³

 $^{^{\}rm 1}{\rm Dry}$ weight and storage do not include Limited accessory package.

³VX Limited Accessory package includes: Factory installed Integrated Speakers (2), Single-Rider Tube, Tube Inflator, Tow Rope, Tow Rope Bag, Factory Installed 12V Outlet, Custom Cover with Glove Box Access, Gunwale Fenders (2)

/ FEATURES & SPECS / FX SERIES

	FX HO	FX CRUISER HO	FX SVHO	FX CRUISER SVHO	FX LIMITED SVHO
HULL + DECK					
Available Colors	Azure Blue / White	01. Carbon / Titan Gray 02. Cyan	Black	01. Torch Red 02. Black / Titan Gray"	Carbon / Mint
Rider Capacity	1-3 Persons	1-3 Persons	1-3 Persons	1-3 Persons	1-3 Persons
Length(in)	140.9"	140.9″	140.9″	140.9"	140.9"
Width(in)	50"	50"	50"	50"	50"
Height(in)	48.4"	48.4"	48.4"	48.4"	48.4"
Dry Weight(lbs)	827 LBS	844 LBS	873 LBS	875 LBS	877 LBS ¹
Fuel Capacity(gal)	18.5 GAL	18.5 GAL	18.5 GAL	18.5 GAL	18.5 GAL
Storage Capacity(gal)	44.5 GAL	44.5 GAL	44.5 GAL	44.5 GAL	44.5 GAL
ENGINE					
Displacement	1812CC	1812CC	1812CC	1812CC	1812CC
Engine Type	4-Cylinder, 4-Stroke, 1.8 Liter High Output Yamaha Marine Engine	4-Cylinder, 4-Stroke, 1.8 Liter High Output Yamaha Marine Engine	Supercharged 4-Cylinder, 4-Stroke, Super Vortex High Output Yamaha Marine Engine	Supercharged 4-Cylinder, 4-Stroke, Super Vortex High Output Yamaha Marine Engine	Supercharged 4-Cylinder, 4-Stroke, Super Vortex High Output Yamaha Marine Engine
Pump Type	155mm High-Pressure	155mm High-Pressure	160mm High-Pressure	160mm High-Pressure	160mm High-Pressure
Fuel Type Recommended	Regular Unleaded	Regular Unleaded	Premium Unleaded	Premium Unleaded	Premium Unleaded
TECHNICAL					
RiDE® by Yamaha	•	•	•	•	•
Reverse	in RiDE® with T.D.E.	in RiDE® with T.D.E.	in RiDE® with T.D.E.	in RiDE® with T.D.E.	in RiDE® with T.D.E.
Reverse Assist Mode	•	•	•	•	•
Factory Installed Integrated Audio System	Optional	•	•	•	•
Connext	5" Touchscreen with Security and Enhanced Drive Control	5" Touchscreen with Security and Enhanced Drive Control	7" Touchscreen with Security and Enhanced Drive Control	7" Touchscreen with Security and Enhanced Drive Control	7" Touchscreen with Security and Enhanced Drive Control
Bluetooth Capable	with Text and Call Notifications	with Text and Call Notifications	with Text and Call Notifications	with Text and Call Notifications	with Text and Call Notifications
Audio Control	Included with Integrated Audio Option	Included with Integrated Audio	Included with Integrated Audio	Included with Integrated Audio	Included with Integrated Audio
Make and Receive Phone Calls	Included with Integrated Audio Option	Included with Integrated Audio	Included with Integrated Audio	Included with Integrated Audio	Included with Integrated Audio
GPS Map-Capable	with Geofencing Capabilities	with Geofencing Capabilities	with Geofencing Capabilities	with Geofencing Capabilities	with Geofencing Capabilities
Drive Control/Low RPM Mode	•	•	•	•	•
Fuel Gauge	•	•	•	•	•



/ FEATURES & SPECS / FX SERIES

	FX НО	FX CRUISER HO	FX SVHO	FX CRUISER SVHO	FX LIMITED SVHO
TECHNICAL		I A GROIGER IIG	- X - X - X - X - X - X - X - X - X - X	TA GROIGER GTHG	
Cruise Assist/No Wake Mode™	•	•	•	•	•
Touchpad Control	•	•	•	•	•
Trim System	Electric	Electric	Electric	Electric	Electric
Performance Auto Trim	•	•	•	•	•
Comfort Auto Trim	•	•	•	•	•
Automatic Bilge	•	•	•	•	•
FEATURES					
Molded Cooler Storage in Bow	•	•	•	•	•
Beverage Holder on Dash	•	•	•	•	•
Multi-Mount System	(2)	(2)	(2)	(2)	(2)
Dual Mirrors	•	•	•	•	•
B 15	_	•	•		•
Dual Rope Hooks	•	•	•	•	•
Dual Rope Hooks Glove Box		Watertight with USB & 12V Outlet with Accent Lighting			
·	Watertight with USB & 12V Outlet	Watertight with USB & 12V Outlet	Watertight with USB & 12V Outlet	Watertight with USB & 12V Outlet	Watertight with USB & 12V Outlet
Glove Box	Watertight with USB & 12V Outlet with Accent Lighting	Watertight with USB & 12V Outlet with Accent Lighting	Watertight with USB & 12V Outlet with Accent Lighting	Watertight with USB & 12V Outlet with Accent Lighting	Watertight with USB & 12V Outlet with Accent Lighting
Glove Box Steering Adjustment	Watertight with USB & 12V Outlet with Accent Lighting Tilt	Watertight with USB & 12V Outlet with Accent Lighting Tilt	Watertight with USB & 12V Outlet with Accent Lighting Tilt	Watertight with USB & 12V Outlet with Accent Lighting Tilt	Watertight with USB & 12V Outlet with Accent Lighting Tilt
Glove Box Steering Adjustment Seat	Watertight with USB & 12V Outlet with Accent Lighting Tilt 2-Piece	Watertight with USB & 12V Outlet with Accent Lighting Tilt Cruiser 2-Piece	Watertight with USB & 12V Outlet with Accent Lighting Tilt 2-Piece	Watertight with USB & 12V Outlet with Accent Lighting Tilt Cruiser 2-Piece	Watertight with USB & 12V Outlet with Accent Lighting Tilt Cruiser 2-Piece
Glove Box Steering Adjustment Seat Watertight Under-Seat Storage	Watertight with USB & 12V Outlet with Accent Lighting Tilt 2-Piece	Watertight with USB & 12V Outlet with Accent Lighting Tilt Cruiser 2-Piece	Watertight with USB & 12V Outlet with Accent Lighting Tilt 2-Piece	Watertight with USB & 12V Outlet with Accent Lighting Tilt Cruiser 2-Piece	Watertight with USB & 12V Outlet with Accent Lighting Tilt Cruiser 2-Piece
Glove Box Steering Adjustment Seat Watertight Under-Seat Storage Fast Access Stern Storage	Watertight with USB & 12V Outlet with Accent Lighting Tilt 2-Piece •	Watertight with USB & 12V Outlet with Accent Lighting Tilt Cruiser 2-Piece	Watertight with USB & 12V Outlet with Accent Lighting Tilt 2-Piece	Watertight with USB & 12V Outlet with Accent Lighting Tilt Cruiser 2-Piece	Watertight with USB & 12V Outlet with Accent Lighting Tilt Cruiser 2-Piece •
Glove Box Steering Adjustment Seat Watertight Under-Seat Storage Fast Access Stern Storage Pull-Up Cleats	Watertight with USB & 12V Outlet with Accent Lighting Tilt 2-Piece	Watertight with USB & 12V Outlet with Accent Lighting Tilt Cruiser 2-Piece	Watertight with USB & 12V Outlet with Accent Lighting Tilt 2-Piece	Watertight with USB & 12V Outlet with Accent Lighting Tilt Cruiser 2-Piece	Watertight with USB & 12V Outlet with Accent Lighting Tilt Cruiser 2-Piece (2)
Glove Box Steering Adjustment Seat Watertight Under-Seat Storage Fast Access Stern Storage Pull-Up Cleats Reboarding Step	Watertight with USB & 12V Outlet with Accent Lighting Tilt 2-Piece Upgraded	Watertight with USB & 12V Outlet with Accent Lighting Tilt Cruiser 2-Piece	Watertight with USB & 12V Outlet with Accent Lighting Tilt 2-Piece Upgraded	Watertight with USB & 12V Outlet with Accent Lighting Tilt Cruiser 2-Piece	Watertight with USB & 12V Outlet with Accent Lighting Tilt Cruiser 2-Piece (2)
Glove Box Steering Adjustment Seat Watertight Under-Seat Storage Fast Access Stern Storage Pull-Up Cleats Reboarding Step Footwell Drains	Watertight with USB & 12V Outlet with Accent Lighting Tilt 2-Piece Upgraded	Watertight with USB & 12V Outlet with Accent Lighting Tilt Cruiser 2-Piece Upgraded	Watertight with USB & 12V Outlet with Accent Lighting Tilt 2-Piece Upgraded	Watertight with USB & 12V Outlet with Accent Lighting Tilt Cruiser 2-Piece Upgraded	Watertight with USB & 12V Outlet with Accent Lighting Tilt Cruiser 2-Piece (2) Upgraded •
Glove Box Steering Adjustment Seat Watertight Under-Seat Storage Fast Access Stern Storage Pull-Up Cleats Reboarding Step Footwell Drains Two-Tone Deck Mats	Watertight with USB & 12V Outlet with Accent Lighting Tilt 2-Piece Upgraded Custom Cut	Watertight with USB & 12V Outlet with Accent Lighting Tilt Cruiser 2-Piece Upgraded Custom Cut	Watertight with USB & 12V Outlet with Accent Lighting Tilt 2-Piece Upgraded Custom Cut	Watertight with USB & 12V Outlet with Accent Lighting Tilt Cruiser 2-Piece Upgraded Custom Cut	Watertight with USB & 12V Outlet with Accent Lighting Tilt Cruiser 2-Piece (2) Upgraded Custom Cut

¹Dry weight and storage do not include Limited accessory package.

⁴ FX Limited Accessory package includes: Factory installed integrated Speakers (2), Garmin Striker GPS Fish Finder w/ Transducer and Mount, Multi-mount Adapter, Single-Rider Tube, Tube Inflator, Tow Rope, New Dedicated Soft Cooler, Factory Installed 12V Outlet, Custom Cover with Glove Box Access, Gunwale Fenders (2)



/ FEATURES & SPECS /

GP / FREESTYLE SERIES

	GP1800R HO	GP1800R SVHO
HULL + DECK		
Available Colors	01. Azure Blue / Cyan 02. Black / Carbon	01. Azure Blue 02. Black / Acid Green
Rider Capacity	1-3 Persons	1-3 Persons
Length(in)	131.9"	131.9"
Width(in)	48.8"	48.8"
Height(in)	47.2"	47.2"
Dry Weight(lbs)	717 LBS	754 LBS
Fuel Capacity(gal)	18.5 GAL	18.5 GAL
Storage Capacity(gal)	28.4 GAL	28.4 GAL
ENGINE		
Displacement	1812CC	1812CC
Engine Type	4-Cylinder, 4-Stroke, 1.8 Liter High Output Yamaha Marine Engine	Supercharged 4-Cylinder, 4-Stroke, Super Vortex High Output Yamaha Marine Engine
Pump Type	155mm High-Pressure	160mm High-Pressure
Fuel Type Recommended	Regular Unleaded	Premium Unleaded
TECHNICAL		
RiDE® by Yamaha	•	•
Reverse	in RiDE® with T.D.E.	in RiDE® with T.D.E.
Reverse Assist Mode	•	•
Factory Installed Integrated Audio System	Optional	Optional
Connext	4.3" Screen with Security and Drive Control	4.3" Screen with Security and Drive Control
Bluetooth Capable	Included with Integrated Audio Option	Included with Integrated Audio Option
Audio Control	Included with Integrated Audio Option	Included with Integrated Audio Option
Drive Control/Low RPM Mode	•	•

|--|

Black / Acid Green	White
1-3 Persons	1 Person
123.6"	95.7"
44.5"	30"
46.5"	31.1"
549 LBS	375 LBS
13.2 GAL	5 GAL
7.7 GAL	-

1049CC	1049CC
3-Cylinder, 4-Stroke TR-1 High Output Yamaha Marine Engine	3-Cylinder, 4-Stroke TR-1 Yamaha Marine Engine
144mm High-Pressure	144mm High-Pressure
Regular Unleaded	Regular Unleaded

•	-
in RiDE®	-
-	-
-	-
-	-
-	-
-	-
-	-

7/(0)

	GP1800R HO	GP1800R SVHO
TECHNICAL		
Fuel Gauge	•	•
Cruise Assist/No Wake Mode™	•	•
L-Mode (Learner Mode)	-	-
Touchpad Control	•	•
Trim System	Electric	Electric
Performance Auto Trim	•	•
Automatic Bilge	•	•
FEATURES		
Molded Cooler Storage in Bow	•	•
Multi-Mount System	(2)	(2)
Dual Mirrors	•	•
Glove Box	•	•
Steering Adjustment	Tilt	Tilt
Seat	Racing Inspired 2-Piece	Racing Inspired 2-Piece
Water-Resistant Under-Seat Storage	•	•
Reboarding Holder	-	-
Reboarding Step	•	•
Footwell Drains	•	•
Foot Chocks	-	-
Two-Tone Deck Mats	Custom Cut	Custom Cut
Tow Hook	Upgraded	Upgraded
Maintanence-Free Battery	•	•

/ FEATURES & SPECS / GP / FREESTYLE SERIES

o:	
JETBLASTER	SUPERJET
•	•
-	-
-	•
-	
Custom-Tuned Electric	-
-	-
•	•
-	
-	-
•	-
•	-
-	3-Position Adjustable Handlepole
•	-
-	-
-	•
•	-
-	-
•	-
Custom Cut	Single Color Mat
•	-
•	•





